

San Diego Fly Fishers

November 2018 Cleaner Water, Brighter Streams, Better Fishing Volume 41 No. 11

The Stroud Banquet and Nomination Information starts on Page 3 Craig Smith's Column on "Fly Fishing Backing" starts on Page 5

This Month's Presentation



Sam Sedillo- Trout Unlimited **Topic: TU Projects in Northern** California.

Bio:

as the CA Public Lands Coordinator out the rivers that Trout Unlimited is invested of the Truckee TU (TRTU) office. He in, the Truckee and Little Truckee Rivers. works on public lands defense, restoration ----projects, volunteer operations, fish sam- Trout Unlimited is involved in a variety pling, and outreach.

jects to conserve, protect, and restore reconnect key stream segments and other trout and salmon fisheries throughout habitat to provide healthy, functioning California. TU is excited to be working watersheds; and sustain our fishing and on projects that both directly benefit the conservation legacy by informing and special fish that exist in the state and also engaging the sporting community in our provide increased opportunities for an- efforts.

glers to catch these fish. Moreover, Sam Sam Sedillo works for Trout Unlimited will be talking about how to fish two of

of projects and programs in California to protect cold water fisheries; restore de-Sam will tell us how TU is leading prograded rivers, streams and other habitat;



November schedule Every Thursday- Fly Tying at San

November 6th-9:30-11am at ASPIRE in Old Town- Fly Tying

Carlos Recreation Center 6:30-8:00

November 20th- 9:30-11am at AS-PIRE in Old Town- Fly Tying

November 17th- Open Classroom-Santee Lakes meet at 9am- Fishing

Thanks for the generous Support.



Important Reminders

- Membership renewal for 2019
- Buy tickets for the Stroud Ban-
- Nominate a worthy candidate for the Stroud Award.
- Volunteer- there are many opportunities
- VOTE- November 6th
- Enjoy the company of your family this holiday season.
- We wish you a HAPPY THANKSGIVING



Inside

President's	Page 2
Annual Stroud Banquet	Page 3
The Stroud Award	Page 4
Craig Smith's Column Pages	
Wyoming Fishing	
Stroud Nomination Form	
Future Events	Page 9
Eastern Sierra Report	Page 10
Funny Page	Page 11
Sponsors Page	
Board Information	

Next Program Monday, November 5th 7pm Southwestern Yacht Club

> Set-up Lee McElravy

Cut-off date for the **December** Finny Facts is November 15, 2018. Send submissions to Alan Thompson at finnyfacts@gmail.com

PRESIDENT'S COLUMN: November 2018

Happy Thanksgiving!

This is the month to give thanks. I wish to thank all of you club members for your support Our Project Healing Waters Prothis past year. We could not have gram, Thursday Fly Tying Conenjoyed so many club activities gress, Sunday Fly Casting Clinic, without your staunch participa- Trout in the Classroom and so tion.

A delightful fishing outing was held at Otay Lakes Reservoir. Large mouth bass and "large" bluegill were caught, As you sit with your family this landed, and released. The weath- holiday, to break bread and give er was perfect and we had "the" thanks, please remember the men best picnic area in the park. A and women in uniform who serve BBQ lunch was enjoyed by all, around the world. after which, more time was spent on the water.

As I draft this message, a group of Larry us are preparing for our thrip to the San Juan River, New Mexico. A lot of time has been spent behind the vice, tying interesting fly patterns for this adventure. We will be hosted by our fishing buddies with the Arizona

Fly Casters. A full report, with photos, will be forthcoming.

many other club supported activities continue. If you wish to get involved, see me or any member of our Board of Directors.

Once again, Happy Thanksgiving. Tight lines,



Time to renew your membership with San Diego Fly Fishers for 2019.



The Indicator E-mailed **Containing: Updates**; late breaking Information; and **Timely reminders**

Fly Tying Congress Every Thursday 6:30-8:30 PM

Join the San Diego Fly Fishers at San Carlos Recreation Center at 6445 Lake Badin Ave. in San Diego. Instruction to create your own fly is available. Bring your own equipment or use the club equipment, available from one of the instructors.

DIRECTIONS--From Interstate 8 take the Lake Murray off-ramp and drive toward Lake Murray. Travel on Lake Murray Blvd. for 1.6 miles and turn left at Lake Adlon Drive (1st corner past Jackson Drive). Go three blocks and the Recreation Center will be on you right.

Annual Stroud Banquet



Monday January 14th 2019 6:00 to 9:00 PM Admiral Baker Clubhouse U.S. Navy Recreation Center

(approximately 1 mile east of SDCCU Stadium on Friars Rd. then turn onto Santo Rd. and take the first right onto Admiral Baker Rd.)

Bring a guest and celebrate another successful year for San Diego Fly Fishers

The price is \$30 per person for a great buffet dinner in a beautiful and convenient setting

Door Prizes

Sign-up at a meeting, at Strouds Tackle or mail to: San Diego Fly Fishers, Attn. Stroud Banquet 10601-G Tierrasanta Blvd., #327 San Diego, CA 92124

When purchasing tickets at Strouds "cash or check only please"
Make checks payable to San Diego Fly Fishers
Please make your reservations prior to January 7th!

THE STROUD AWARD

Without efforts of the late Bill and Eileen Stroud there may not be a San Diego Fly Fishers as we know it. Bill was the Club's leader, and heart and soul, for many years; and served as President of the Club three times; Eileen, an expert fly tier, tied boxes full of beautiful flies used by the Club as raffle and auction prizes. Her flies were almost too beautiful to fish. Eileen also made sure early on, the San Diego Fly Fishermen's Club, omitted its Men Only rule and became San Diego Fly

Fishers. And over many years, Stroud was born. Tackle gave thousands of dollars in fly fishing gear to the Club to help raise The Honorees can be anyone who meets Navy Recreation Center. education.



funds for conservation, outreach and the criteria, including people working in the sport fishing industry, authors, artists, guides, scientists, volunteers, all by November 25, and they must include Way back in 2004 when your Board was with an emphasis on accomplishments a signature from two members, and an exploring ideas to permanently honor the and successes outside the Club. The added Bio can be very helpful. They can Stroud's another idea emerged. The Club Stroud Award was not designed to award be returned to me by e-mail, by fax 619needed a prestigious award to honor peo- members of the Club. The members were 741-7666, or by snail: 5601 Kiowa ple who have spent many years, or even asked to look beyond the Club to the Drive, La Mesa 91942. a lifetime working for the betterment of hundreds of people throughout San Diethe sport of fishing, preserving fish habi- go, the State, and even the U.S. for qualitat, and conservation. The Stroud Award fied recipients. Nonetheless, three of the

awards have gone to members: the Stroud's, numerous causes; Gary Strawn, conservation; and Paul Woolery, Boy Scouts, PAL and numerous causes. All imminently deserving.

Give this prestigious award some thought and fill out the nomination form you'll find elsewhere in this Finny Facts. And remember it takes two members to nominate a candidate.

The Stroud Award is a very important part of our history and culture. It will be awarded the evening of Monday January 14, 2019,


at the Stroud Award Banquet, to be held at Admiral Baker Clubhouse at the U.S.

I'd like the nominations returned to me

STROUD AWARD - Nomination Form on Page 8

Recipients of the STROUD AWARD

<u> </u>	
Jim Brown	2004
Allen Greenwood	2005
Hugh Marx	2006
Mike Rivkin	
Bill Van Wulven	
Larry Bottroff	2009
Gary Strawn	
Bob Fletcher	2011
Bill and Eileen Stroud	2012
Paul Woolery	2014
Louie Zimm	2015
Tom Loe	2016
Rob Hutsel	2017



Fly Line Backing By Craig Smith

Most of us are familiar with fly line back- The other type of commonly used backing ing, that thin line behind the fly line, but are the super braid lines made from Dyneemany anglers don't give much thought to ma fibers commonly identified as "gel running fish, monofilament will stretch it. Fly line backing, or just backing for spun", "GSP", or "spectra" braided lines. and get thinner. When the pressure is reshort, servers two purposes. Since fly lines For the rest of this article I will refer to laxed after landing that big fish, it will are typically 90 feet long, they do not fill these lines generically as spectra lines. Fly up a reel spool on their own. Additional anglers started using spectra in the late expand, which can burst a fly reel spool. line is needed to fill up the spool, which 1990's to get additional backing capacity the fly line. The second reason is for a situ- pressure on the tippet caused by the line ation that we would all like to see more and backing being dragged through the and is still going. Many fly anglers only line drag is reduced and reel capacity ining leave the reel frequently.

see in some lighting conditions. Guides some nicks in it. and captains love the visibility of brightly Dacron.

colored backing when they need to maneu- Some people mistakenly believe that the on the line. While some anglers have cut ver a boat when fighting large fish. The current spectra braids will put grooves in themselves, I have never had a problem visibility aids them in positioning the boat to the guides on their fly rods. This is be- and I have spectra on four of my fly reels in an ideal position with respect to the fish cause the earliest super lines made from as well as several spinning and level wind and in avoiding the engine propellers. Kevlar were indeed abrasive and would reels. Brightly colored backing showing through damage fly rod guides over time. The curthe holes of a reel frame or spool also add rent Dyneema based super braid lines are a little color highlight to photographs. very slick and for most anglers more than Contrary to some statements you will find one lifetime of fishing would be required - continued on next page in print and on the internet, Dacron does to get grooves in their guides. Even abranot rot and will last for years or decades. I sion by fly lines can put grooves in guides recently caught a few tuna on a reel that I over time but this might take hundreds of spooled up 20 years agowith 30-pound days on the water. It's just not something to be concerned about for most of us. By

the way, monofilament (either nylon copolymer or fluorocarbon) should never be used as backing. Under pressure from a want to rebound to its original length and

also helps keep tight coils from setting into on big game fly reels and to reduce the So which type of backing is best? Neither is absolutely better than the other. Dacron backing costs less and will do the job for often: a fish that pulls out the entire fly line water by large and fast running fish. The most fishing conditions. It was in use long before spectra backing became available. have the opportunity to pursue smaller fish creased because the spectra lines are thin- It still works and is still the most popular and will never see their backing streak out ner than Dacron of equivalent backing type. Spectra backing has an advantage into the water under the pressure of a run- strength. Spectra lines also have almost no when you really need to have a lot of backning fish. Many others will see their back- stretch. The most common breaking ing capacity. Think fishing for tuna, billstrengths of spectra lines used for backing fish, and other long and fast running fish. are 50, 65, and 80 pounds. A rough rule of But Dacron has long been used for those There are two commonly used types of thumb is that if using a 50lb spectra back- species and some anglers continued to use backing. Dacron backing is the type most ing, you will get about 60% more backing it when pursuing those denizens of the often loaded onto reels and is typically on the reel compared to 20-pound Dacron deep. Some big game fly reels will hold used in 12-, 20-, and 30-pound strengths. and 100% more compared to 30-pound more than 750 yards of 50-pound spectra The 20- and 30-pound strengths are much backing. Spectra braid lines come in vari- backing. It might cost \$100 to spool up a more frequently than 12-pound. When ous colors just like Dacron however the large reel with spectra backing! You have choosing backing to load on your reel, Dyneema fibers do not hold dyes very to decide for yourself if that is worth it to select a strength that is stronger than the well. The natural color is whiteish or light you. If you are not chasing giant fish there heaviest tippet you plan on using; you do greyish. Yellow, chartreuse, and pink are still may be reason to choose spectra over not want you backing to break while among the most popular colors of spectra Dacron. If you have a smaller reel that fighting a fish. The lighter 12-pound back- backing. If colored spectra backing is used you feel you will need to get more backing ing is usually reserved for filling up small the dye will eventually bleed into the back on compared to Dacron, spectra is a good reels used for average to small trout and end of the fly line. This doesn't hurt the choice. When using light tippets, thinner panfish. However, the likelihood that a line and doesn't bother the fish but some spectra will cause less line drag that can small fish would take out the entire fly line anglers do not like this side effect. Spectra pop a tippet. There is one safety consideris so remote that using a shorter amount of lines cost more than Dacron. Though pric- ation to factor in to your choice. Spectra thicker 20-pound backing will suffice. es have come down over the last two dec- is thin and has less friction than Dacron. If Dacron backing is available in several col- ades, the spectra lines still cost about three you get your fingers in the way of spectra ors. White is most common, but bright to five times as much as Dacron. Once that is leaving the reel rapidly, there is a yellow, chartreuse, orange, and pink are loaded on to a reel, you should never have greater chance of getting a nasty cut. also popular. Bright colors are easier to to replace spectra backing unless you get Many anglers wear gloves when tying knots with it or manually winding it onto a reel while using one hand to apply tension

Fly Line Backing-continued from previous page **By Craig Smith**

Getting the right amount of backing on the bor knot. However, a more secure connec- backing end facilitating the use of a loop reel can often be a challenge. Reel manu- tion can be made by looping the backing to loop connection. To create a loop in the facturers usually provide backing capacity around the spool and then making a uni- backing you can make a three or four turn in their documentation but these values knot around the standing portion of the surgeon's loop. Make sure the loop in the often don't hold up in actually usage for a backing with the tag end. This creates a backing is large enough to easily pass the number of reasons. Manufacturer specify slip-knot than can be pulled down tight to reel or a coil of fly line through. Using a backing capacity with a certain size of the spool that is very secure. I actually Bimini twist knot to create a loop creates a weight forward fly line. But fly lines have find this connection easier to get right than much stronger loop and is recommended different tapers and thicknesses and differ- the arbor knot. Attaching spectra braids to for big game fishing. While 20 twists are ent brands of backing, and even different the spool is a bit more complicated since recommended for monofilament lines, 30 colors of the same brand, are of different these lines are very slick. If they are not twists will produce a more secure Bimini thicknesses. Sinking and sink tip lines will properly secured the entire mass of back- in Dacron. I now use loop to loop fly line be thinner than weight forward floating ing can spin or slip around the reel arbor. to backing connections on all of my reels line so more backing will be required. One common method is to put a bit of for my 1 weight to 14 weight rods to facili-Double taper lines take up more space than electrical tape or self-adherent medical tate line changes. If a line doesn't come weight forward lines so less backing is tape around the spool arbor and attach the with a loop on the back end I create one or needed. Furthermore, manufacturer rec- backing using the uni-knot method. The install a pre-made loop. ommendations are usually based on load- spectra will dig into the tape and the tape ing the reel carefully and tightly with an will grab the spool and eliminate slippage. When connecting spectra backing to the optimal back and forth motion that puts However, many reel spools have holes fly line a loop to loop connection is always each wrap directly next to the previous ported into the arbor that will expose the recommended. one. I find that most reels hold 5% to 15% sticky tape and possibly collect bits of slick and knots are weaker than when tied less backing than specified when loaded sand or other materials. The method I use in monofilament of Dacron lines. with a weight forward line.

backing and a similar fly line to the one other. you will be using. Then measure the disright the first try.

nection. With Dacron you can use an ar- Many fly lines now have a loop in the streak out into the water!

is to take about a dozen overlapping tight bright and nail knots are not secure wraps of backing around the arbor and enough. Even the Bimini twist is not a Given all of these variables you may think then create a uni-knot with the tag end as great knot with spectra. However, a sixthat getting the right amount of backing on described above. I carefully pull the uni- turn surgeon's loop is strong enough and a reel can be difficult. However, there are knot down to the arbor, making sure that I easy to tie. Since the spectra backing is some methods to ensure you get the right work out any slack in the wraps so that much thinner than Dacron, to avoid having amount of backing loaded on the reel. On they are pulled very tight against the arbor, the spectra form a girth hitch around the method that is always accurate is to first checking to make that the backing will not fly line loop you will want to create a cat's load a fly on an empty reel and then wind slip around the arbor. This method is a bit paw connection (www.anglingknots.com/ your backing over the fly line until it is more work but eliminates the need for kbiggameknots/catspaw.html). within about 1/8 inch of the edge of the tape. When winding spectra backing on to spool. Then strip the backing and fly line the reel you must ensure that it is wound Fortunately backing doesn't require much off and rewind them on in the correct or- tightly. If it is loose, it can dig into itself care. I avoid putting my reels away wet. Though cumbersome, this method under pressure, causing the spool to stop If I need to pack up after a day of fishing, I will always result in the right amount of turning and the tippet to break. This can take the reel out of my bag when I return backing on the reel. Another method is to be mitigated by ensuring that you work the home and let it air dry. Since salt will just look at another reel of the same diam- line back and forth while winding rather stick to backing, about once a year I will eter that has already been loaded up with than winding each wrap right next to the strip backing off of my reel and rinse it,

tance from the center of the reel to the Once you have loaded your backing you backing went out into the water. This will edge of the backing and load backing on will need to connect it to the fly line. help keep salt from corroding the inside of your new reel until it reaches the same With Dacron you can connect it to a fly the spool. I only take off as much backing distance from the center. Of course, you line without an end loop with either a nail as I think went out into the ocean. Also, can always just take your reel to your local knot or an Albright knot. The nail knot is once a year I check the backing to fly line fly shop and have the staff load up the reel sufficient for most freshwater applications connection on any reel where the backing for you. They have experience from load- and many light saltwater applications but knot went through the guides at some ing up hundreds of reels and usually get it the Albright knot is more secure and a point. For reels that saw some big game much better option for big game fishing. I action such as salmon or tuna I will check have seen other anglers lose tuna and their this connection at the end of each day. When you put backing on your reel you entire fly line when a nail knot just Other than that, there is not much to do to will need to make two connections. The stripped the coating off of their fly line care for your backing. I hope you have first is the backing to reel spool arbor con- under the pressure of a fast running fish. many opportunities to see your backing

Spectra lines are very

clean the inside of the spool, and wind it back on. I only do this for reels where the

Two SDFF "Seniors" Find Personal Paradise, Fishing in Wyoming! By Sam and Mona Morebello

All of us need to find some peace and tranquility, especially in these times of unrest. Fall fly-fishing in Wyoming is perfect. We were inspired by former SDFF member, Mike Kaul, who presented a program at one of our meetings. Mike and his wife have spent most of their lives in Pinedale, Wyoming.

Mike is affiliated with one of the best fly shops in town, 2 Rivers Fishing Company. They have outstanding guides and access to many private ranch waters. Mike took us on what he calls a "Civil-Walk-Wade" on the Big Sandy River, abundant with Rainbows, Browns and at least one enormous whitefish, great for the two of us. This area is historical as the Oregon Trail and Mountain Men were here. We never saw another rod on the rivers. Even though water levels were down, the guides still knew where the fish hung out.

The fall foliage was beautiful and hunting season just starting. We saw our fair share of moose, antelope, buffalo, mule deer and

All of us need to find some peace and tranquility, especially in these times of unrest. elk. We even had a moose in front of our cabin.



Hard to believe this paradise is only 6 hours from San Diego. A 2-hour flight and 3-hour rental car drive out of Salt Lake, Utah and you are in Pinedale.

Floating the New Fork was awesome. Our guide, Bryan Lane got us on many fish and was very cognizant of our ages. His rowing made our casting so much easier. He knew so much about the area and Natural Gas Exploration in progress.

From Pinedale we drove through Jackson Hole and Teton National Park to the small town of Dubois. We had two days to explore the Wind River Tributaries with an excellent guide, Noah Studdard, through Orvis Shop, Dunoir Fishing Adventures. Don't ask how many but how big as both of us landed huge cutthroats and felt the miles we walked at 9,000+ feet altitude was a milestone.

As retired teachers, we feel qualified to give this trip and "A+" and countless "Gold Stars."





Upcoming Fly Fishing Opportunities

Save the date! Mark Your 2019 Calendar! The BISHOP RENDEZVOUS is almost here.

Tentative Dates: February 28 through March 3, 2019

Place: Bishop, California

Lodging: Elms Motel- wait to make your reservation as we finalize the date

Fishing: The Upper Owens, the Gorge, and the Lower Owens.

Dining: Evening meals as a group arranged by Lee McElravy

Contact: Either Lee or Alan Thompson for more details.

San Diego Fly Fishers Annual Stroud Award Nominee Application Form

Purpose: To recognize Individuals for life long achievement in the sport of fishing, or in conservation and environmental causes that benefit the sport of fishing.

Qualifications: Individuals qualify if they have made a significant contribution throughout their life or career to the sport of fishing, or to conservation and environmental causes that directly benefit the sport of fishing.

Nominees do not have to be a member of the Club to qualify, but all nominees must be sponsored by at least two members of the Club.

Due Date: Unless an extension is authorized by the Campaign Selection Committee, applications must be submitted to it by December 15th.

Procedure: The Selection Committee, made up of the current SDFF President and the two most recent past SDFF Presidents, will screen all nominees for eligibility and select the top five Candidates. The winner will be selected from the Candidates by a cumulative vote of all past SDFF Presidents.

When: The Award will be presented to the winner at the SDFF Club's Stroud Banquet following the selection process.

Name of Nominee:					
Affiliation (if any):					
Nominee's Qualifications (provide below you're nominee should be considered f		temen	t expla	aining w 	vhy
Club Member/Sponsor:	Dat Dat			///////	/

Future Events- December Program Clean Out Your Closet VI!!!

The holidays are just around the corner and it's time to fill your tackle box with gently used equipment. A big thank you to Bruce Bechard for organizing and running this fun event.

LOTS OF GOOD STUFF. INVITE YOUR FRIENDS !!!!

Garage Sale ... The garage sale will feature over 100 items that were donated to the Club at various times. Members will also be allowed to bring in their used fishing equipment and sell it at the event. Only current members will be permitted to sell fishing equipment.

Key items for sale include:

15 fly rods several fly reels, waders and boots fly boxes with and without flies fly tying vices and materials an assortment of fly fishing accessories

Special Raffle ... A special limited ticket raffle will be offered for a Jon Holland bamboo 4/5 weight fly rod as only twenty five tickets will be sold at \$20 each for a chance to win this beautiful custom rod.

Door Prizes ... The club will have several door prizes which will be given away during the evening. Each attendee will receive a ticket for an opportunity to win a door prize.

Presentations ...

We will also have two short presentations during the meeting. One by Paul Woolery on *Tying Braided Leaders*, and one by Tim Huckaby on *Fishing the Forks of the Kern*.



WHEN: December 3, 2018, <u>6:30PM</u>

WHERE: Southwestern Yacht Club

Note earlier starting time!

Eastern Sierra Report from Sierra Drifters

Fish'N Conditions 10/16/18

as the norm for this fall season, right. temperatures Nighttime reached freezing levels but you Upper Owens river starting to would never guess it from the welcome some bigger rainbows warm sunny daytime temperatures. into the tributary. Still some small-While some nights get down to 30 er fish willing to hit small streamdegrees or lower the daytime tem- ers, nymphs, and dry flies. peratures have remained warm and pleasant fall fishing conditions.

The East Walker River is in net recently. prime shape now and this marks the beginning of our favorite time Middle Owens River on its way to fish here. Great fishing through- down in flows. Drift trips are without the river now, drifting nymphs in striking distance. through the deep pools and runs.

Hot Creek flows at fall/winter levels now with some nice afternoon Cold mornings have now settled in hatches when the conditions are

sunny in the mid 60's. If you ask Crowley Lake continuing to be me, you couldn't ask for more consistent through wind, rain, and bright sunny days. Some big fish and good numbers coming to the



We need your help getting rid of Carp!



CARP ANGLERS WANTED, CONVENTIONAL ROD AND REEL, SPEAR, OR BOW

- KILL A CARP and FISH FOR FREE!
- KILL A CARP and TENT CAMP FOR FREE!
- KILL A CARP, PROOF REQUIRED!

LAKE CUYAMACA NEEDS YOUR HELP!

KILL A CARP!

FREE INTERMEDIATE FLY CASTING 1st and 3rd Sundays at 8am Ski Beach, Mission Bay Park

John Wylie and I (Dennis Panish) are teaching free intermediate fly casting lessons on the first and third Sunday of every month down at Ski Beach Mission Bay. Lessons start at 8 am and run about an hour. I recently received my Casting Instructor certification from FFI. This is open to all SDFF members including beginners and intermediate fly casters.

Funny Page



Your Board of Directors annual trip to downtown. Thank you Fred Gregory for the photo.

BENNY and BOONE.com



FREE CASTING LESSONS EVERY SUNDAY starting at 9 AM

Join the San Diego Fly Fishers at Lake Murray to cast or improve your skills. Free instruction is available. Bring your own equipment or use the club equipment, available from one of the instructors. DIRECTIONS--Take Interstate 8 to Lake Murray Boulevard. Go north on Lake Murray Boulevard to Kiowa Drive. Make a left and continue to the parking lot next to the boat dock. We are to the immediate right of docks under the large cabana. See you there!

Fundraiser Sponsors

A special thank you to our Sponsors. Please Support them with your business.


























GRETCHEN YEAROUS
CERTIFIED CASTING
INSTRUCTOR







Yosemite Super Fly Outfitters Andrew Surtees - Guide

Far West Fly Shop

Dave Scadden Paddlesports

Definition Of States of Control of the Control of Control of









San Diego Fly Fishers 2018 Directors

•	President
	Media Coordinator
Bruce Harris	Treasurer
Mark Hedderson	Secretary
Bruce Bechard	Co-Programs
Jack Duncan	Rod Building
Mike Gilroy	At Large
	At Large
	ject Healing Waters
Gary Strawn	Conservation
Alan Thompson	Newsletter
	Membership
Paul Woolery	At-Large

Other Chairpersons

	Co-Programs
Alan Thompson	Fly Casting Clinic
Lucky Ketcham	Fly Tying Clinic
David Collins	Web Master
Don Davis	Video & Library

IGFA Contact

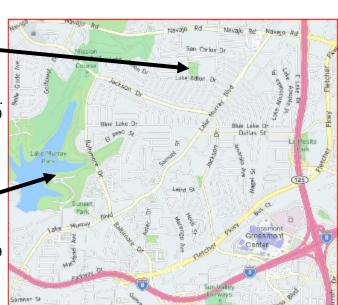
Wesley Woll 675 S. Sierra Ave. Unit 25 Solana Beach, CA 92075 858-481-6386 858-395-9479 cell

Fly Tying Congress Thursdays 6:30-8:30

San Carlos Rec. Ctr. 6445 Lake Badin Ave. San Diego, CA 92119

Fly Casting Clinic Every Sunday 9 to noon.

Lake Murray Kiowa Dr. San Diego, CA 92119



Monthly Programs

First Monday 7:00 p.m. to 9:00 p.m.

Southwestern Yacht Club

2702 Qualtrough Street San Diego, CA 92106



Affiliate Club of the Fly Fishers International

Since 1962



Directions from Highway 8 (traveling West) or Interstate 5 (traveling South)

Take Rosecrans exit West to Owen Street
Turn Left on Owen Street, drive 1 block to San Antonio Turn Left on San Antonio, drive 2 blocks
Turn right onto Qualtrough and follow to SWYC entryway at end of street.

Southwestern Yacht Club

2702 Qualtrough Street San Diego, CA 92106 (619)222-0438