**Archive Version** 

May 2018

San Diego Fly Fishers Cleaner Water, Brighter Streams, Better Fishing Volume 41 No. 5

**SDFF Casting Clinic and BBQ** May 7th, 2018 @ Tidelands Park

Casting Lesson: Starts @ 3:00 pm Certified Casting Instructors Dayle Mazzarella, John Adametz & Gretchen Yearous conduct a casting clinic



BBO: Starts (a) 6:00 pm BBQ with all of trimmings compliments of the the following chefs: Lee McElravy, Paul Woolery, Barry Duncan, Pechersky, Sherry

Ashbaugh and Gary Strawn & Steve Vissers.

## Menu:

Hamburgers, Brats, Sautéed Peppers & Sitting Chairs and headlamps (bring Onions, Sauerkraut, Baked beans, Potato your own) Salad, Chips, Cookies, Water

Cost: SDFF Sponsored but volunteer contributions appreciated at the BBQ (suggested \$20/pp)

Invitees: Active members of San Diego Fly Fishers and Golden State Flycasters.

**Location:** Tidelands Park, Coronado California.

Lew Walsh, \_Jack \*\*Alcoholic beverages are not allowed in the park. If you prefer any other beverage besides bottled water then BYOB.

\*\*\*\*Voluntary contributions appreciated (a) the BBQ.



**May Schedule** 

Every Thursday- Fly Tying at San Carlos Recreation Center 6:30-8:00

May 1st- Open Classroom- Santee Lakes 12 noon-3pm Fly Tying, Casting and Fishing

May 15th--Open Classroom- Santee Lakes 12 noon-3pm Fly Tying, Casting and Fishing

Thanks for the generous Support.



Quick Notes from the Editor:

### Don't Forget- Annual Fundraiser Next Month at Southwestern Yacht Club

- Purchase \$100.00 of raffle tickets and get 1 book FREE.
- Lightly used donations are appreciated.

More information on page 4.

Cal-Trout has released an article about Shasta Lake and raising the level. Read it at:

https://mailchi.mp/caltrout/ n0vmy921io-1328485?e=057031ef02

Don't forget to submit your stories and pictures for publication. See the deadline information below.

Cut-off date for the June Finny Facts is

Friday, May 11th, 2018. Send submissions to Alan Thompson at finnyfacts@gmail.com

### **Inside**

President's	Page 2
Annual Fundraiser	. Page 3
Special Notifications	. Page 4
Craig Smith's Column	Page 5
Barrett Report	
Outreach Programs	
Eastern Sierra Report	.Page 8
Funny Page	Page 9
Sponsors Page	Page 10
Board Information	Page 11
	_

**Next Program** Casting and BBQ at Tidelands Park Monday, May 7 2018



# PRESIDENT'S COLUMN: May 2018 Larry "Lars" Sorensen

President's Message May 2018

"new" owner of a Tenkara Fly Rod? I admit, a strong message Our May meeting will be held at was planted last month. Those of Tidelands Park. Folks, Fly Castyou who could not make the April ing Clinic, fishing, Barbecue, and meeting, missed a great presenta- an opportunity to socialize as a tion.

The last few days have been very busy for our club. Project Healing I will have sign-up sheets for our from another, very successful, vantage of these "fishing" events. Day at the Docks. All of these events provided an opportunity I will have another after action for you to be an "active" member report on another event with the of the club. What did you miss?

Have you sent in your ticket Tight lines, stubs, with \$\$, for our June Fund- Larry

**Don't Forget** Time to renew your membership with San Diego

Fly Fishers for 2018.

raiser? The items gathering for this event continue to excite me. I/you will want extra chances to Fellow fly casters...I have to ask, take home these extra fine fly how many of you are now a fishing items. Send in those stubs.

> Fly Fishing Club. See you all at Tidelands.

Waters with our Vets, the Inter- upcoming, joint projects with the mediate Fly Tying Class, the Boy Arizona Fly Casters. So looking Scout Fair, and I just returned forward to see who will take ad-

Boy Scouts...very soon.



The Indicator E-mailed **Containing: Updates**; late breaking Information; **Timely reminders** 

# Fly Tying Congress Every Thursday 6:30-8:30 PM

Join the San Diego Fly Fishers at San Carlos Recreation Center at 6445 Lake Badin Ave. in San Diego. Instruction to create your own fly is available. Bring your own equipment or use the club equipment, available from one of the instructors.

DIRECTIONS--From Interstate 8 take the Lake Murray off-ramp and drive toward Lake Murray. Travel on Lake Murray Blvd. for 1.6 miles and turn left at Lake Adlon Drive (1st corner past Jackson Drive). Go three blocks and the Recreation Center will be on you right.



# **Special Notifications**

## THE EVENT OF THE YEAR IS APPROACHING!!!!!

## WHAT: SDFF GALA FUNDRAISER JUNE 4TH @ 7pm (First Drawing) WHERE: THE SOUTHWEST YACHT CLUB ON POINT LOMA

Your fundraising committee has preparations well underway for the annual night of fun and winning. We are expecting to exceed by a long measure, the number and quality of items that were in lasts year's event.

Our goal is to have each of our more than 200 members to spend \$100 supporting this event. There are many ways to help us achieve our goal: Purchase General Raffle Tickets, Win Silent Auction items and participate in the Special Raffles. Again, this year we will Not be holding a Live Auction. This saves time and helps make higher value items attainable for all by providing a chance to win a Special Raffle

You should have received your pre-event raffle tickets. Please inform us if you did not receive your ticket packets in the mail. You can mail your completed ticket stubs in the pre-addressed envelope or simply bring them to the May meeting.

REMEMBER...Buy \$100 worth of ticket and get a bonus book free.

Buy early and avoid the big line on the night of the event!

We are still accepting gear donations. Items that are in "Like New" condition only please. We are unable to accept books or magazines.

Please contact Mike Gilrov

## **Upper Otay Lake Update**

Wanted to share some information regarding famed Upper Otay lake. Many Club members remember his lake for excellent bass fishing and as the site where Florida strain Largemouth Bass were first introduced to California. In 2014 a fish kill was reported by fisherman and the fishery all but disappeared.

I live nearby the lake and have been hiking around it for the past three years and have never seen a rising fish. This promoted me to reach out to different officials who are responsible for the lake to gather facts about the health of the lake and fishery. I learned that they had been unable to confirm the reported fish kill but planned to "shock" the lake, take water samples and observe of the indicators to see what was going on. I expressed my interest in this effort to see if a viable habitat improvement project might exist for our Club to help restore the lake.



Upper Otay Lake in the distance March 2018

performed a survey of Upper Otay. While the "shock" equipment failed, gill nets result in a restored healthy lake and fishwere deployed to sample fish in the lake. Sadly, the results showed the lake is in serious trouble. Oxygen levels are very Submitted by Mike Gilroy low and will not sustain fish (other than According to Russell Black Carp). (CAFW), no fish were caught in the gill In 2017 Staff from the City of San Diego nets and no fishing eating birds were ob-

served on the lake. Bullfrogs were heard but not seen (This suggests that other than the depleted oxygen levels, the lake is healthy).

So, what's next? nothing. The lake has no power infrastructure to drive an aeration system and the costs would likely be very significant. I am in the process of reaching out to the City of San Diego staff to learn more, but I expect that restoring the lake is a very low priority for the City. My

hope is too see if there is a and California Dept of Fish and Wildlife viable solution that the City, DWF and the Club might be able to develop that would ery. Stay tuned.

## **Strike Indicators for Bay Fishing** By Craig Smith

I admit it, I like fishing bobbers. For me, This is one method of subsurface fishing Clouser Deep Minnow but it seems less there is some sort of thrill that comes from where the strip set is less effective. That is effective using this technique than some of pulled down by a fish fooled by my offer- ing from the indicator means you do not the image are examples of the type of patyouth, fishing for panfish with worms or So, you need to pull the slack out to set the bodies are constructed from home-made minnows suspended under bobber.

refer to them as "bobicators"). The use of mouths than trout. Because the rod bends will help cast these heavier flies and an they can be used in other situations and for work against you. other species as well. Though rarely used cation for their use on our local bays.

that a fish has been fooled by your offer- under a bit by the weight of the fly. ing, an indicator can be used for other purposes when angling our bays. The principle use is to employ a floating indicator, essentially a bobber, to suspend a fly so that can go no deeper than the distance between the indicator and the fly. This can be a useful tactic when fishing in shallow water where a sinking line will have you on the bottom in no time unless you use a fast retrieve. Sometime even the fastest retrieve you can manage won't keep your fly off the bottom. You set the indicator so that the fly, when suspended vertically below the indicator, is right off the bottom or the top of the eel grass. When the fly is directly below the indicator, you can reach depths in the 4 to 8 foot range that are otherwise and set the hook when it dives under.

seeing a bobber dip below the surface, because the angle created by the fly hang- my own creations. The two flies shown in ing. It also takes me briefly back to my have a straight-line connection to the fly. tern I like to use under an indicator. The hook. I keep my rod tip pointed at the in- dubbing brushes that have a lot of thin rubdicator. When it goes under I set by rapidly ber or silicone strips to create legs along Although a fly fishing strike indicator can lifting the rod while simultaneously pulling with course dubbing material. Those legs be any sort of item or contrasting color that with the line hand. This is effectively quiver with the slightest movement and is on or part of your fly line and leader combining a trout type set with a strip set just look like something alive. system, the most common indicators are in the same motion. Do keep your hooks variants of traditional bobbers (I like to sharp. Our local saltwater fish have harder A floating 7, 8, or 9 weight floating line strike indicators is commonly associated with setting the hook, it is more difficult to indicator. I recommend going up one or with trout fishing in streams and lakes, but get a good hook set and dull hooks will two line sizes from your rod's rating if

> easy to reposition on the leader. It is best tor rig well. to use an indicator large enough to suspend




very difficult to reach with a floating line. Flies tied on jig hooks tend to work a bit feet deep. There are extensive areas of In shallower water you can keep your fly better since the fly tend to ride a bit more both San Diego Bay and Mission Bay that off the bottom. Unlike when fishing midge horizontal. Large balanced leach patterns fit these parameters, depending on the level pupae or nymphs under an indicator in a are great. My personal preference is for of the tide. It works best when employed lake for trout, when fishing in the bays you flies tied on jig hooks or mini lead head from a boat, kayak, or even float tube, but do want to retrieve the line after making jigs such as Wapsi Super Jig Heads in the it can also be used from rock rip rap like your cast. By making a slow, stop and go 1/48 and 1/32 ounce sizes. The Wapsi jetties or beach areas adjacent to suitable retrieve, the fly will move up and down in Super Jig Heads have a molded lead head. depth areas. We have found this method the water column seductively as it gets The image shows a fly at top tied on a primarily effective for spotted bay bass but closer to you. The longer and faster you Wapsi Super Jig Head, and on the bottom a have taken croaker, corvina, and halibut make each pull on the retrieve, the higher fly tied on a #4 Eagle Claw EC-413 60- while using it. If you fish shallow water in in the water column the fly will move. The degree jig hook (Tiemco U506 is a good the bay frequently I encourage you to give longer you pause, the deeper the fly will substitute). Flies that have a lot of built in the indicator method a try; you might find fall. When using this technique, it pays to motion that give them the appearance of it fun vary the retrieve to see what works. Don't something living with little imparted moforget to keep your eyes on the indicator tion seem to work better than flies that are a bit more rigid in their construction. My favorite all around fly for the bay is the

using a rod lighter than a 7 weight. For example, I usually use a 7 or 8 weight in saltwater fishing, in fact I have seen no The ideal indicators to use are large, buoy- floating line on a 6 weight rod for indicator other writings on the use of floating indica- ant indicators like Thingamabobbers, Un- fishing in the bay because I found the 6 tors in saltwater fishing, there is an appli- der-cators, or large foam indicators that are weight line didn't carry the fly and indica-

Aside from providing a visual indication your fly, but its ok if the indicator is pulled A level leader up to 9 feet long made from 8 to 12 pound test monofilament work fine. Some indicators are difficult to keep in place on thinner leader material. If this is a problem for you, create a thicker 2 to 3 foot butt section from heavier mono and attach the rest of the thinner leader to that using your favorite connection. The indicator can then be attached to the butt section. Tapered leaders can be used too. They don't sink as fast as level leaders and the heavy butt section can prevent the fly from hanging vertically below the indicator, but just about any indicator will hold well on the butt section.

> This technique is best used in water 8 feet deep or less over eel grass beds. I have had the best success used in water from 3 to 6

#### BARRETT FISHING CONDITIONS ARE TECHNICAL Media Report April 2018 By Gretchen Yearous



I had the pleasure of Lucky Ketchum, another longtime Barrett flyfisher, joining me on April 16, 2018 for the privilege of participating in the Barrett media pre-fish bell clouser patterns didn't work. No top- bass were jumpers and big (17 inches activity. SDFF was honored to have been water action seen. Check out Lucky's here) the bluegill (11 inchers) were approved again this year. We basically did facebook page for more pictures. A more fighting harder than any I had ever reconnaissance for all who line up by 5:00 varied list of flies will be helpful later in caught. Our total netted boat count was a.m. to enjoy the coveted fish population the season when the water gets more nor- 13 bass caught plus several escaped of Barrett Lake. This is a catch and release mal. Follow more reports on https:// jumpers and 18 bluegill plus lost ones. only, barbless hook, artificial lure lake that sdfish.com/forums/f/barrett-lake/. was San Diego's breed lake for Northern strain of largemouth bass and was closed to the public till 1994.

The water is still pea green due to an algae bloom that hit the lake in February. The wind has stacked up dense sheets of floating green gunk in some bays. The water temp. was 62-64 degrees, very poor visibility, 75 % full. No projections available as to when the water will clear. The road was in poor condition; but was in process of being repaired while we were there. The water level is a little higher than when I last fished June 2017 with parking being the same on the boatdock



prepared to carry all your gear down and up the one lane road. We took a more casual approach - in the gate at 7:00 a.m., first fly in the water around 8:00 and back to the dock around 3:30.

So...... How was the fishing? Difficult and strategic. This color of water required the use of highly contrasting colored flies to green water, flies with plenty of motion, and/or make noise; attractors; but nothing green. I had success with my Clacker fly, the black Orvis Rubber Bugger, and the little gray 11:30. I fished the shrub lines and Lucky mop fly (bluegill candy). Lucky settled took the rocky points and got into more on the Brim Fly tied with bright colors bass at that structure type than I did. Bring designed to create motion all fished with lots of flies for shrub snags. What fish sinking line systems. Baitfish and dumb- we caught were big and healthy.



side. Pigs point has barely one, maybe 2 No results here and there in the main bay spots for parking at the launch cove. Be so we moved to Becky's cove to examine that. We had to fish the opening Becky Cove point due to the sheets of gunk in the back of the cove. Lucky fished from shore on the point and I tubed in behind the island away from the wind and on my 3<sup>rd</sup> fly change, finally got huge aggressive bluegill bending the flyrod down to the water. More followed. No takes on the drop. Had to really work the fly to get takers. Then Bruce Smith (another flyfisher) motored over and told us he got nothing in the favorite spots in the back of Hauser early morning. Sooooo - since Hauser is a wider, more windy shallow arm, we moved over into the narrower, deeper Pine Arm and found slightly clearer water around



Our numbers were abysmal compared to the usual years; but we were grateful to have found the successful flies with limited site choices. Our strike zones were 6 to 8 '. No nesting activity seen. Bass were a little further out. Big bluegill were in and outside the shrubs. We closed out with a short stint in Pig Cove launch bay. Only the rocky point provided a couple of bass. Nothing in the cove.

# **SDFF Outreach Programs and Supports**



BSA Scout Fair with members from San Diego Fly Fishing and Golden State Flycasters-left- Rich Strobel great having a time; right- Rich DeBusk teaching knots to a scout. Below from left- Frank Beatty, Lucky Ketchem, Larry Sorensen Sheri Mehl, Norb Spritzer, Ray Mehl busy instructing Scouts in tying flys.

Missing from the pictures but helping to teach casting outside were; Steve Piper, Don Smith, and Denver Brownlee.







SDFF members toured Hubbs-Sea World Research facility at Mission Bay and viewed their California Halibut and Yellowtail programs.

*Left*— group picture after the tour.

*Right*– A giant California Halibut basking.

YOUR CONSERVA-TION DOLLARS SUPPORTS THIS FACILITY.



# **Eastern Sierra Report from Sierra Drifters**

Fish'N Conditions 4/14/18

Spring storms continue to keep the air during warmer/calm days. temps cooler than normal, with snow, & Upper Owens has improved water condi- We anticipate good early season & cooler temps.

East Walker continues to fish well during locations after the ground thaws. rainbows in the deeper riffles!

Wading can be difficult; but drift boat level has dropped this week allowing conditions have improved considerably good access near the inlet section. with these stable levels.

give you dry fly opportunities afternoon due to heavy March snows, and a wet

tion. Tubing is your best shot at a good current conditions. The Middle Owens has dropped to 300cfs. day using full sinks and streamers. Lake

The general trout opener is on 4/28/18. Hot Creek can be a good option for mov- Crowley Lake, Bridgeport Reservoir, ing water enthusiasts, thanks to a decrease Twin Lakes Bridgeport, Convict Lake, & in water levels. The windy weather has the June Lake Loop will all have ice free impacted hatches during the stormy peri- conditions and good access. Road closures ods; but solid BWO, & midge activity will for locations above 8000 remain likely

April.

windy conditions moving through the area tions recently. Levels are on the high side; "catching" on Crowley & Bridgeport Resevery 3-5 days. The cooler air temps have but nothing heavier weights can't solve. A ervoirs. I have seen some large chironobeen positive with regards to run-off. few large Crowley migrants are holding mids (midges) emerging already. The Most of the regions year around waters over, with decent numbers of smaller rain- lakes have remained ice free for most of have dropped from the swollen levels we bows, & browns around as filler fish. winter, & water levels are nearing capacisaw last week. "Catching" has been so-so; Good BWO and midge pops on the nicer ty. With higher flows expected on most due in part to the moody weather pattern, days. Cutty's are still scarce due to cooler moving waters, the larger lakes will be the conditions. Roads are still muddy in some best option for early season success. The cutthroat trout migrations on the Upper good weather. Take advantage of the low- Power generation will be sporadic at Owens and McGee Creek have not begun er/stable flows while you can. BWO and Pleasant Valley Reservoir making it tough yet in substantial numbers. This dynamic midge hatches daily. Lots of eager chunky to fish the river and transition sec- can change suddenly, especially under



# **Future Event**



# **Funny Page**



"Yes, we stock tape measures. Do you want the angler's model or the accurate?"



## Catching fish at Pyramid Lake

Bottom left– Bruce Bechard with his 27 inch cutthroat fishing with guide Joe Contaldi bottom right– Alan Thompson with his smaller cutt



# FREE CASTING LESSONS EVERY SUNDAY starting at 9 AM

Join the San Diego Fly Fishers at Lake Murray to cast or improve your skills. Free instruction is available. Bring your own equipment or use the club equipment, available from one of the instructors. DIRECTIONS--Take Interstate 8 to Lake Murray Boulevard. Go north on Lake Murray Boulevard to Kiowa Drive. Make a left and continue to the parking lot next to the boat dock. We are to the immediate right of docks under the large cabana. See you there!

# **2017 Fundraiser Sponsors**

A special thank you to our Sponsors . Please Support them with your business

















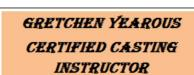




























#### San Diego Fly Fishers 2018 Directors

	1st Vice-President
	Media Coordinator
Bruce Harris	Treasure
Mark Hedderson	Secretary
Bruce Bechard	Co-Programs
Jack Duncan	Rod Building
Mike Gilroy	At Large
Fred Gregory	At Large
Lee McElravyF	Project Healing Waters
Jeremy Ramberg	SWC-FFI Club Liaison
Gary Strawn	Conservation
Alan Thompson	Newsletter
Steve Vissers	Membership
Paul Woolery	At-Large

### **Other Chairpersons**

Tim Huckaby	Co-Programs
Alan Thompson	Fly Casting Clinic
Lucky Ketcham	Fly Tying Clinic
David Collins	Web Master
Don Davis	Video & Library

### **IGFA Contact**

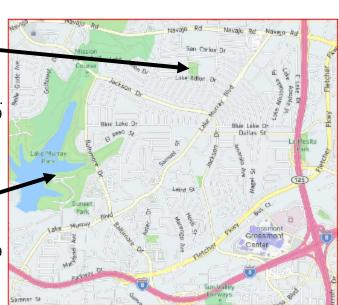
Wesley Woll 675 S. Sierra Ave. Unit 25 Solana Beach, CA 92075 858-481-6386 858-395-9479 cell

### Fly Tying Congress Thursdays 6:30-8:30

San Carlos Rec. Ctr. 6445 Lake Badin Ave. San Diego, CA 92119

# Fly Casting Clinic Every Sunday 9 to noon.

Lake Murray Kiowa Dr. San Diego, CA 92119



## **Monthly Programs**

First Monday 7:00 p.m. to 9:00 p.m.

### Southwestern Yacht Club

2702 Qualtrough Street San Diego, CA 92106

Lucinda St

harles St



Affiliate Club of the

**Since 1962** 

Fly Fishers International



# Directions from Highway 8 (traveling West) or Interstate 5 (traveling South)

Take Rosecrans exit West to Owen Street
Turn Left on Owen Street, drive 1 block to San Antonio
Turn Left on San Antonio, drive 2 blocks
Turn right onto Qualtrough and follow to SWYC entryway
at end of street.

#### Southwestern Yacht Club

2702 Qualtrough Street San Diego, CA 92106 (619)222-0438